

FIRE FIGHTER TESTIMONY



NYS IAAI's Awareness Series

- Free series of training modules designed to educate/promote awareness to line fire officers and fire fighters
- Modules address Origin and Cause investigations, role of the fire investigator, multi-agency investigations, role of suppression crews in fire investigations, etc.
- Presentation was developed and disseminated in conjunction with a 2013 FEMA Fire Prevention and Safety Grant awarded to NYS IAAI





NYS IAAI's Awareness Series

www.nyfireinvestigators.com





NYS IAAI's Awareness Series

This document is designed to be delivery in its entirety, unabridged and unedited. No portion of this presentation may be reproduced or used in other presentations or deliveries without the expressed permission of NYS IAAI. The material for this module was gathered from a variety of sources who may or may not concur with the use of their materials by other persons or parties.

Please be respectful of this free product and request permission to alter or use portions of it. NYS IAAI will take time to consider all requests and will respond in a timely and detailed fashion. Thank you for your understanding!

Copyright © 2013 by NYS IAAI. All rights reserved. No part of this publication may be reproduced, distributed, or transmitted in any form or by any means, including photocopying, recording, or other electronic or mechanical methods, without the prior written permission of NYS IAAI, except in the case of brief quotations embodied in critical reviews and certain other noncommercial uses permitted by copyright law. For permission requests, write to NYS IAAI, at their website www.nyfireinvestigators.com



NYS IAAI Awareness Series

Enabling Objectives

- The importance of Fire Investigation & its purpose
- The Responsibility & Role of Fire Suppression personnel
- Observe, Recognize, Protect, and Notify
- Preparing to Testify
- Do's and Dont's of Testifying





Fire Chief

NYS General Municipal Law; Article 10, 204-D

§ 204-d. Duties of the Fire Chief.

The fire chief of any fire department or company shall, in addition to any other duties assigned to him by law or contract, to the extent reasonably possible determine or cause to be determined the cause of each fire or explosion which the fire department or company has been called to suppress. He shall file with the office of fire prevention and control a report containing such determination and any additional information required by such office regarding the fire or explosion. The report shall be in the form designated by such office. He shall contact or cause to be contacted the appropriate investigatory authority if he has reason to believe the fire or explosion is of incendiary or suspicious origin. For all fires that are suspected to have been ignited by a cigarette, within fourteen days after completing the investigation into such fire, the fire chief shall forward to the office of fire prevention and control information detailing, to the extent possible: (a) the specific brand and style of the cigarette suspected of having ignited such fire; (b) whether the cigarette package was marked as required by subdivision six of section one hundred fifty-six-c of the executive law; and (c) the location and manner in which such cigarette was purchased.



Fire Chief

- **Awareness:** Understand that someone has to determine the cause of the fire. (NYS GML 204-d)
- Attitude: Know what needs to be accomplished to determine the origin & cause and try to make conscious efforts to educate and advise suppression personnel as it will move the investigation along quicker, increasing the chance of finding the cause.
- **Common Sense:** Make every attempt to protect & preserve the entire scene keeping all furnishings, contents & fixtures in place. Further, avoid taking anything apart!





What is the purpose of Fire Investigation?

 To determine the origin, cause, and development of a fire or explosion.

 To determine the responsibility, circumstances and factors that were necessary for the fire to have occurred.


 <u>Fire Prevention</u>!!!to identify & learn how to avoid this from happening again!



How do Fire Investigators arrive at the Origin?

NFPA 921 Guide for Fire & Explosion Investigations (2014 Edition)

- <u>(1) Witness Information</u>. The analysis of observations reported by persons who witnessed the fire or were aware of conditions present at the time of the fire
- (2) <u>Fire Patterns.</u> The analysis of effects and patterns left by the Fire.
- (3) <u>Arc Mapping</u>. The analysis of the locations where electrical arcing has caused damage and the documentation of the involved electrical circuits.
- (4) <u>Fire Dynamics.</u> The analysis of the fire dynamics, that is, the physics and chemistry of fire initiation and growth, and the interaction between the fire and the building's systems.





Fire Cause Determination

Is the process of identifying the <u>first fuel</u> <u>ignited</u>, the <u>ignition source</u>, the <u>oxidizing agent</u>, and the circumstances that resulted in the fire.

Generally follows origin determination

 Is reliable only if the origin has correctly determined.





The Fire Investigation Unit

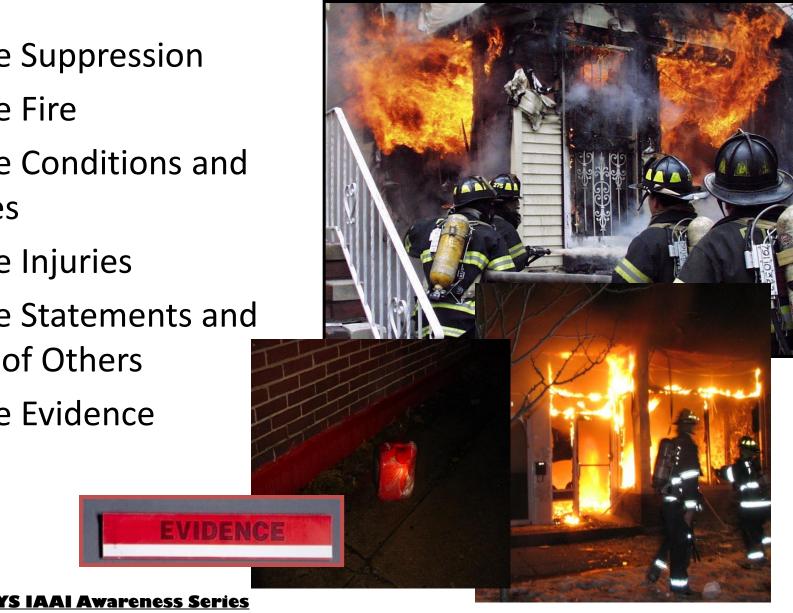
- Made up of specially trained experts
- Render expert opinions for legal proceedings
- Made up of fire and law enforcement personnel
- Many functions you may not be aware of
- May bring in subject matter experts





Role of Witnesses (...this Means You!)

- **Describe Suppression**
- Describe Fire
- Describe Conditions and **Damages**
- Describe Injuries
- Describe Statements and **Actions of Others**
- Describe Evidence





Fire Suppression Personnel – The Best Witness on Scene?

Consider the **Entire** scene as evidence

- Be a good witness!
- Secure the scene to the best of your ability!
- Avoid contamination and spoliation!
- Not to be implied that Life & Property preservation are secondary





Fire Suppression Personnel

Observe

- Recognize
- Protect

Notify





BE OBSERVANT

Report to Incident Command or Fire Investigator:

- Observations upon arrival
- Observations during Entry and Suppression
- Observations during Overhaul & Salvage
- Statements
- Any potential evidence
- Communicate with your fire investigator
- Anything odd......





NOTIFY

Anything Odd......



RECOGNIZING Entry Points

- Obstructions?
- Doors (forced entry)?
- Contents missing / removed?
- Contents don't match décor









RECOGNIZING **Physical Evidence**



RECOGNIZING **Physical Evidence**

- Accidental Evidence
- Tampering
- Smoking
- Smoke Detectors
- Prints









Controlling Suppression

Tools

- Use clean tools
- Clean PPE
- Avoid gas powered equipment usage
- Fuel Equipment outside
- Avoid Contamination!!





Controlling Overhaul

Avoid Hydraulic Overhaul and wash-away

Limit overall usage in/around the area of origin

Avoid the use of heavy equipment unless there is imminent danger

Allow FI's to document before heavy equipment usage





Why "Preserve" the Scene?

To accurately determine the cause so that future fire incidents can be avoided!

Fire Investigations make life and property safer

Considerations:

- Recalls / Product Defects
- Code Violations / Construction Defects
 - Liability Issues



Fire Investigation Involves Criminal and Civil Processes

- Fire Investigation can involve arrests and criminal court
- Fire investigation can involve civil lawsuits and subrogation
- You can be used as a witness in either criminal or civil actions



Criminal and Civil Processes

May be in front of a jury, just a judge, or just attorneys

Criminal Process

- Grand Jury
- Suppression Hearings
- Trial
- Sentencing

Civil Process

- Depositions
- Trial

What is a Deposition?

Testimony under oath outside the presence of the jury/judge involving questions by one attorney to the witness, to which an opposing attorney may offer very limited objections.



I am not an Investigator, will I ever have to testify?



YES !!!!

- Could even be called to testify years after the incident
- What you think is insignificant could be hugely important later in the investigation



Preparing to Testify

- Understand what you need to testify to
- Review paperwork, reports, photos
- Find out layout of courtroom
- Find out how sworn in and where to sit
- Verify Time, Date and Location
- Testimony guides?
- Know your background, expertise your resume
- DO NOT try to "coordinate" your testimony with other witnesses





Preparing to Testify



The defense or other side may try to contact you to interview you

Do not provide interview and check with your investigators/attorney first to see how to respond

Understand that the other side may claim that you are obligated to speak with them – often times this is not the case

If you are interviewed by someone you don't know, obtain clear identification and precise information as to who they are and why they wish to speak with you



What Expectations Are There of Me?

- Tell the TRUTH
- Direct answers, avoid extraneous information
- Look at jury and judge when answering
- Do not offer information unless asked
- Neutral

 Appear in dress uniform, distinguishes you from police officers





When You Testify


Your testimony can provide the foundation for the theory of the case and of the expert's opinions.

History and progression of the fire:

- The smell or presence of ignitable liquids
- The presence of separate fires
- The direction and speed of flame travel ventilation
- The intensity of heat and subsequent injuries
- The location of the fire and materials involved

Other potential circumstantial evidence:

- The condition of doors and windows
- The existence/condition of victims and personal property
- The sounds (i.e. screams; explosions; alarms; etc.)
- Any unusual extinguishment factors





When You Testify

Don't worry – if you need to clarify what you said your prosecutor/attorney will have a chance to do "re-direct"





Avoid ...

- Playing "games", do not help to try to "win"
- Slang or technical jargon if possible
- Avoid attitude towards opposing side
- No food or drinks
- Turn off cell phones

 No opinions unless asked





What Happens If I Lie ...



- Jail
- Loss of Job
- Case Dismissed

It's Not Worth It!!!!



Points of Understanding

What the Fire Investigator is looking for to conclude Origin & Cause

The responsibilities of fire suppression personnel – observe, recognize, protect, notify

How you are summoned to testify

Preparing to testify

Effective testifying techniques

Testifying techniques to avoid



